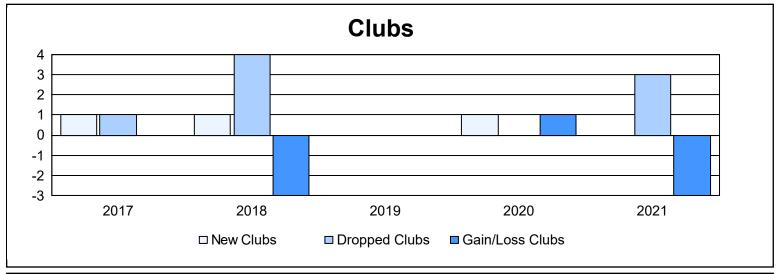
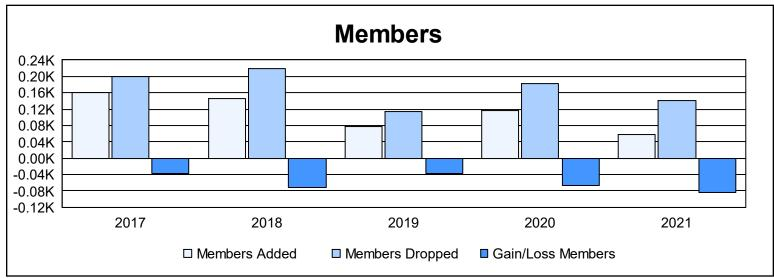
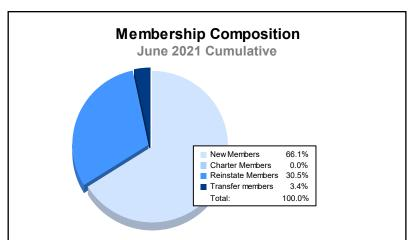
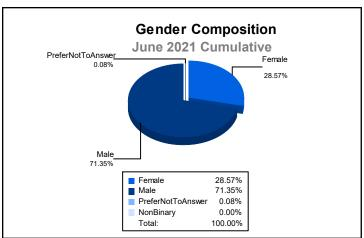
District 16 N As of June 2021 Cumulative

Year	New Clubs	Dropped Clubs	Gain/ Loss Clubs	New Members	Charter Members	Reinstate Members	Transfer Members	Total Member Added	Total Members Dropped	Gain/ Loss Members
2016-2017	1	1	0	121	25	10	5	161	199	-38
2017-2018	1	4	-3	89	26	28	3	146	218	-72
2018-2019	0	0	0	70	0	4	3	77	115	-38
2019-2020	1	0	1	61	26	26	4	117	183	-66
2020-2021	0	3	-3	39	0	18	2	59	142	-83
Average	1	2	-1	76	15	17	3	112	171	-59









MBR0065 Page 2 of 2 8/17/2021 9:42:29AM